

## HALE VETERINARY CLINIC

## Fraser Hale, DVM, FAVD, DIPLAVDC

BOARD-CERTIFIED VETERINARY DENTIST™

## DENTAL AND ORAL SURGERY FOR PETS SINCE 1991

PHONE

519-822-8598

FAX

519-763-6210

EMAIL

info@toothvet.ca

**WEB SITE** 

www.toothvet.ca

**ADDRESS** 

159 Fife Road, Guelph, ON N1H-7N8

**OFFERING** 

ROUTINE AND ADVANCED VETERINARY DENTAL SERVICES

IN THE FOLLOWING AREAS

**ENDODONTICS** 

**ORAL MEDICINE** 

ORAL SURGERY

ORAL & DENTAL RADIOLOGY

**ORTHODONTICS** 

PERIODONTICS

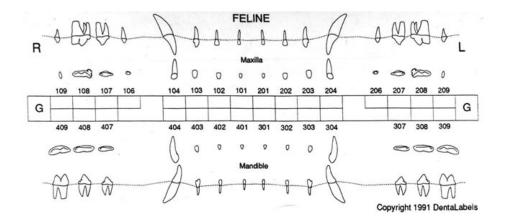
PROSTHODONTICS

RESTORATIONS

Regards,

Fraser A. Hale, DVM, FAVD, Dip AVDC

I thought you might be interested in seeing what a set of normal cat dental radiographs looks like. This following pages contain the images captured from a six-year-old domestic short hair with no radiographically detectable dental pathology. In other words, this is a really boring set of radiographs and that is what we hope all of our patient will have. For orientations I have labelled each tooth with it Modified Triadan number as illustrated below.

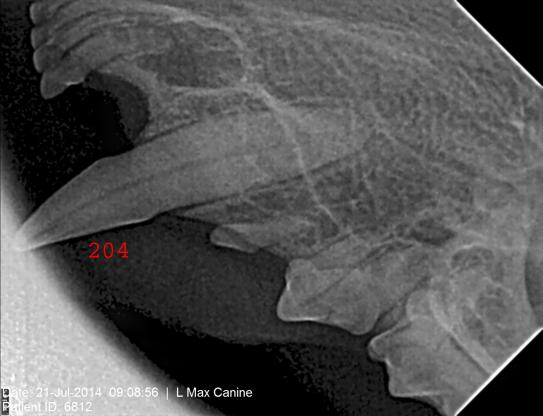


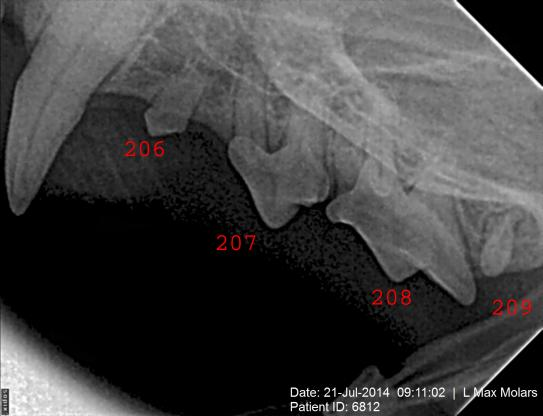
Hale Veterinary
Professional Corporation













Date: 21-Jul-2014 09:05:36 | Man Incisors

Patient ID: 6812



